




Machine Condition Monitoring in the Oil and Gas Industry

Monitoring strategies to address maintenance challenges ...

The fiercely competitive environment in the oil and gas industries results in constant pressure on production facilities to be more flexible, efficient and productive. This puts greater demands on the machines, with their operation being driven to the edge of the operating envelope. Flexible processes make production more efficient, but at the cost of machine maintainability. Additionally, tight delivery schedules and competitive operating margins mean less tolerance for unplanned downtime, with associated production losses reaching into the millions.

Finally, the consequences associated with a catastrophic machine failure are more pronounced than ever before. Such failures not only pose a safety and environmental risk, but can result in enormous financial impacts through additional maintenance costs and lost production.



... and bring benefits!

Brüel & Kjær Vibro is keenly aware of the challenges in the oil and gas industry and has a long history in successfully providing safety, condition and performance monitoring solutions for the critical and balance-of-plant machines. Our diagnostic solutions maximise lead-time to maintenance, with early fault detection giving reliable, accurate information for the diagnostics support teams and the operations and maintenance crews.

The result is maximized production, improved machine efficiency, reduced downtime and maintenance costs that together deliver increased plant reliability and availability.





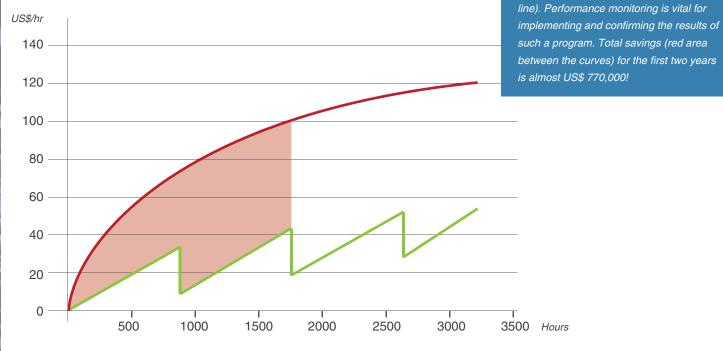
This blade crack was detected on a four-stage, 25 MW centrifugal compressor. If this fault was not detected and monitored by our system, a costly catastrophic failure would have resulted. By avoiding consequential damages, downtime was limited to six weeks instead of six months.

Extra fuel required per hour of operation due to fouling for a 30 MW simple-cycle gas turbine with optimized online/offline washing

schedule based on performance monitoring

(green line) and without any washing (red

Life-cycle cost savings with a Brüel & Kjær Vibro monitoring system



Data based on empirical power loss measured over time due to fouling. (Assumptions: Natural gas price US\$/MMBTU, heat rate 10000 KJ/kWh, continuous baseload operation)

Example: How we monitor a compressor drive train

Brüel & Kjær Vibro presently monitors thousands of machines in various areas of the oil and gas sector. One such machine is the centrifugal compressor. Based on the potential failure modes of a critical compressor (see below), a dedicated monitoring strategy is defined to detect machine problems at an early stage of development. This ensures corrective actions are planned in advance to minimise machine downtime.

Of course we can thoroughly investigate the underlying cause of a machine trip, however our aim at Brüel & Kjær Vibro is to prevent the trip in the first place.

Failure Modes	Safety and Condition Monitoring		Performance Monitoring
	Vibration Measurements	Process Measurements	Performance Measurements
Unbalance	•		
Misalignment	•		
Rotor rub	•		
Foundation problems	•		
Worn, loose journal bearings	•	•	
Mechanical looseness of impeller	•		
Thrust bearing film thickness loss	•		
Oil and lubricant faults		•	
Cracked impeller	•		
Thermal expansion			
Fouled, eroded, corroded impeller diffuser and blades	•	•	•
Flow disturbance (surge, recirculation, stonewalling)	•	•	•
Leaky seals		•	
Poor efficiency			

Performance Monitoring

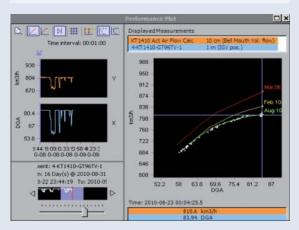
Gas 1 2 Filter (DP) 2 3 4 5 6 7

Process Measurements

- 1 Gas properties
- 2 Pressure
- 3 Temperature
- 4 Flow
- 5 Shaft speed
- 6 Power
- 7 Control signals (IGV, machine state,)

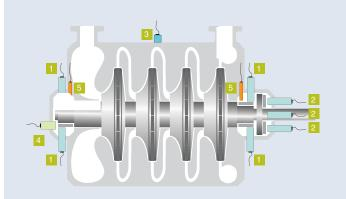
Performance Calculations

- Power consumption
- Pressure ratio
- Polytropic head
- Polytropic efficiency
- Speed (corrected)
- Volumetric flow (corrected)
- Pressure ratio deviation
- Polytropic head deviation
- Polytropic efficiency deviation



This efficiency vs. flow plot shows a drop in efficiency, for an offshore gas reinjection compressor, indicating deposit build-up on the impeller.

Condition Monitoring



Vibration and Process Measurements

- 1 Relative vibration / radial
- 2 Relative vibration / axial
- 3 Absolute vibration / radial
- 4 Tacho
- 5 Bearing temperature

Steady state

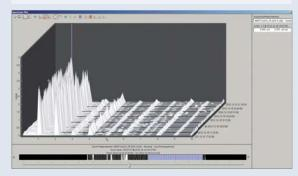
- Bandpass
- FFT (zoom)
- Vector (1x, 2x, nx)
- CPB
- Orbit

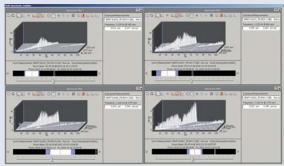
Diagnostic

- Trending
- FFT (zoom)
- Vector (1x, 2x, nx)
- CPB
- Orbit

Transient monitoring

- Bandpass
- Vectors
- Bode (delta rpm based)
- Waterfall spectra
- Shaft centerline





The order based waterfall plot above is useful in identifying unbalance, misalignment and other speed-related faults. Order plots vs. speed below

Monitoring concept

Brüel & Kjær Vibro has been providing condition monitoring solutions to our global customer base with the sole aim of maximizing production by increasing uptime, reliability and performance of the customer's machines. Much of this success is achieved by working in close cooperation with selected machine manufacturers and end-users to better understand their monitoring requirements. Our products and services have been designed to reflect these requirements, thus adding real value to our customers' operation and maintenance management process.

Some of the important functionalities include:

Cost-effective installation

Condition monitoring functionality can be added to an existing machine protection system with ease.

Trending

Enables you to detect potential failure modes at an early stage of development

- Performance monitoring
 Optimizes efficiency and production
- Automated monitoring
 Ensures the best possible monitoring at the lowest operational costs
 by reducing the required manpower to run the system
- Adaptive monitoring
 Ensures versatile monitoring capability, both in running and transient conditions

Profile monitoring

State-of-the-art condition monitoring technique ensuring machine faults are detected in an early stage of development. Method to detect faults which are not seen in safety monitoring parameters (Hidden Fault Detection).

Information import/export Enables interfacing to/from a wide range of plant-wide systems

Project service

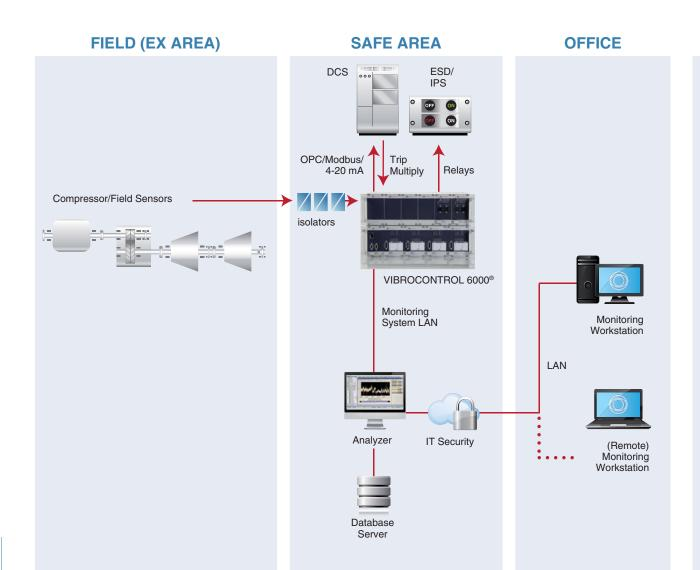
Delivery, training, system maintenance, long-term service agreements

Diagnostic services

Machine diagnostic assistance and root cause analysis, remotely or on-site

Eventmaster

Data is saved at high resolution before and after an event (e.g. trip) for post-processing analysis.



Brüel & Kjær Vibro provides safety, condition and performance monitoring solutions to a number of different industries and machines within the global oil & gas sector. Contact us to get more information, case studies and machine monitoring strategies of the machines and applications.

Offshore platforms, gas distribution, refineries, upstream olefin plants, downstream polyolefin plants, LNG plants, aromatics plants, petrochemical and chemical plants.

Driver machines: Gas turbines (aeroderivatives, frame, power turbines), steam turbines, motors.

Driven machines: Compressors (axial, centrifugal, roots, reciprocating, hyper), liquid expanders, pumps, fans, coolers, mixers, extruders, generators, transmission components (couplings, gearboxes).



















Brüel & Kjær Vibro has a global network of sales and service offices. Contact your local sales representative today to find out how our



Contact

Brüel & Kjær Vibro GmbH

Leydheckerstrasse 10 64293 Darmstadt

Germany

Phone: +49 6151 428 0 Fax: +49 6151 428 1000

oilandgas@bkvibro.com

Brüel & Kjær Vibro A/S

Skodsborgvej 307 B 2850 Nærum Denmark

Phone: +45 77 41 25 00 Fax: +45 45 80 29 37

www.bkvibro.com